Apochromatic Lens OB V-SWIR 25/2 – P/N C0952

General Description

A new high resolution V-SWIR apochromatic lenses image from 0.4-1.7 μm making them especially well-suited for PCB inspection, special laser applications, surveillance & defense, alignment and tracking.

A high F/N and excellent transmission characteristics allow superior imaging in these wavelengths of interest.



149

Optical and mechanical parameters

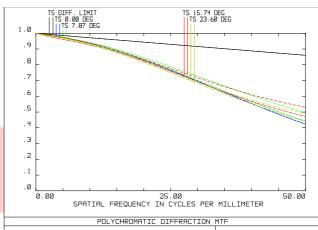
Focal length	1	25 mm
Image format (diagonal)		20.5 mm
F.O.V. (diagonal)		44.6 degrees
Max aperture		F/N = 2
Object format		N.A.
Min working	distance	1000 mm
Zoom value		N.A.
Focus		Manual
Iris		Max F/N = 2
		Min F/N = 11

N. of elements	9	
Dimensions	Dia 60x 114 mm	
Weight	0.450 Kg	
Options		
Motorized focus	Upon request	
Motorized iris	Upon request	
Motorized zoom	N.A	
Other mount type	Upon request	
Customization	Upon request	

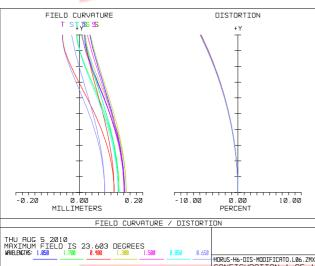
P/N	wavelength range	mount type	note
C0952.001	400-1700 nm	C-Mount	-

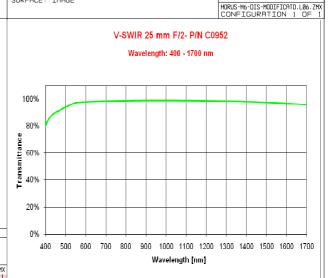


The calculated MTF values are displayed below and are verified at the maximum F/N and the best focus plane. The colored lines represent the F.O.V. starting from the center (0%) to the corner (100%).



THU AUG 5 2010 DATA FOR 0.4000 TO 1.7000 μm. SURFACE: IMAGE





Optical parameters for wavelength range 0.4 – 1.7 μ m

Resolut <mark>ion</mark>	MTF > 45%@50lp/mm	
Distorti <mark>on</mark>	< 6%	
Average axial chromatic aberration	0.018 mm	

Glass Transmission without coating	> 80%
Antireflection Coating	R <u><</u> 1%
Vignetting	< 9%

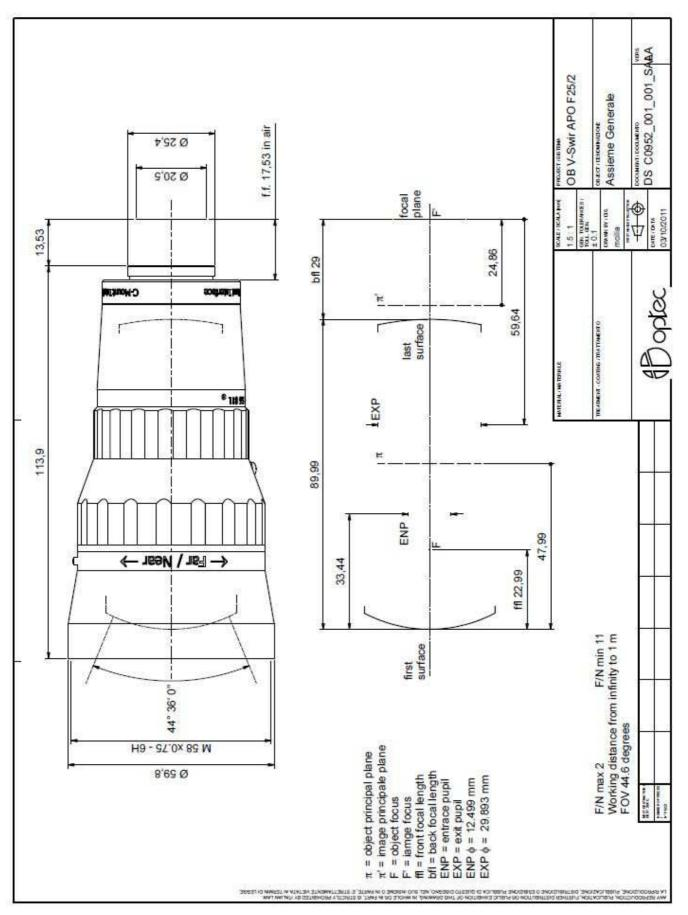
Outline Dimensions & Technical Notes

All the dimensions are reported to help the customer, mainly to define the interface with the cameras. More details are available upon request and technical drawings are open for the customers and their needs. The main parameters are reported in the front table and here below.

Specification are subject to change without notice



150



Specification are subject to change without notice



151